Fax: +974 444 19578

البنك التجاري للخدمات المالية (ذ.م.م.) ص.ب ٣٢٣٢، الدوحة، قطر هاتف: ٦٦٥٥ ٩٤٤٩ ع٧٩+ فاكس: ٨٧٥١ ع٤٤٤ ع٧٠+



November 17, 2022

GLOBAL MARKETS

Indices	Closing_	Chai	nge	Perforn	nance
maices	Level	Value	(%)	MTD (%)	YTD (%)
Global					
S&P 500	3,958.8	(32.9)	(8.0)	2.7	(16.9)
Dow Jones Ind. Average	33,553.8	(39.1)	(0.1)	2.8	(7.7)
Nasdaq 100	11,699.1	(172.1)	(1.5)	3.6	(28.3)
FTSE 100	7,351.2	(18.3)	(0.3)	2.3	(0.5)
DAX 30	14,234.0	(144.5)	(1.0)	6.7	(10.4)
CAC 40	6,607.2	(34.4)	(0.5)	4.4	(7.6)
BIST 100	4,668.5	11.5	0.2	15.1	151.3
Nikkei	28,028.3	38.1	0.1	1.1	(2.8)
Hang Seng	18,256.5	(86.6)	(0.5)	18.7	(21.6)
Shanghai Composite	3,120.0	(14.1)	(0.5)	5.6	(13.9)
BSE Sensex	61,980.7	107.7	0.2	1.2	6.2
GCC					
QE Index	12,291.0	(116.8)	(0.9)	0.1	6.7
Saudi Arabia (TASI)	11,151.2	54.7	0.5	(3.8)	(1.6)
UAE (ADX)	10,482.3	(45.4)	(0.4)	1.1	24.0
UAE (DFM)	3,344.3	(29.6)	(0.9)	1.4	5.6
Kuwait (KSE)	7,601.3	(58.3)	(8.0)	4.0	8.8
Oman (MSM)	4,441.5	0.5	0.0	1.1	7.5
Bahrain (BAX)	1,863.4	(2.4)	(0.1)	0.1	3.8
MSCI GCC	741.2	(7.7)	(1.0)	(1.6)	0.2
Dow Jones Islamic	5,026.9	(47.2)	(0.9)	6.4	(22.1)
Commodity					
Brent (USD/bbl)	92.9	(1.0)	(1.1)	(2.1)	19.4
WTI (USD/bbl)	85.6	(1.3)	(1.5)	(1.1)	13.8
Natural Gas (USD/mmBTU)	6.2	0.2	2.8	(2.4)	66.2
Gold Spot (USD/t oz.)	1,773.0	(0.8)	(0.0)	8.4	(3.0)
Copper (USD/lb)	3.8	(0.1)	(1.3)	11.0	(15.0)
Source: Refinitiv Eikon					

QATAR MARKET OVERVIEW

•				
GCC Fundamentals	P/E (x)	P/B (x)	Dividend Yield (%)	Value Traded (USD mn)
Qatar All Share	13.8	1.5	3.6	120.5
DSM 20	13.7	1.5	3.7	107.0
Saudi Arabia (TASI)	16.9	2.6	3.0	1,344.6
UAE (ADX)	18.8	2.9	1.9	248.5
UAE (DFM)	8.7	1.1	3.2	88.5
Kuwait (KSE)	0.0	1.8	2.6	262.9
Oman (MSM)	11.2	0.8	4.8	5.2
Bahrain (BAX)	7.1	1.0	0.0	1.2
Source: Refinitiv Eikon				

Qatar Trading Activity	Close	1D Ch	ange	Perforn	nance	Vol.	P/E
	Price	Value	(%)	YTD (%)	YoY (%)	('000)	
Top Gainers							
DOHA BK LTD	2.2	0.0	1.3	(31.3)	(29.4)	8,427.0	9.1
ZAD HOLDING	16.4	0.2	1.2	3.1	8.6	1.0	24.1
QA INDUS MANF	3.5	0.0	1.0	14.0	11.1	510.6	9.3
UNITED DVLPMNT	1.5	0.0	0.6	(4.5)	(7.4)	3,121.6	14.7
MESAIEED PETRO	2.3	0.0	0.5	8.1	(2.2)	2,711.3	15.0
Top Losers							
MANNAI CORP	9.1	(0.4)	(3.9)	92.3	89.2	404.5	NA
MEDICARE GROUP	6.8	(0.3)	(3.7)	(20.6)	(21.2)	1,648.2	23.3
BALADNA COMPAN	1.7	(0.0)	(2.8)	16.2	8.5	3,024.6	36.5
QAT GER MED DE	1.4	(0.0)	(2.4)	(57.0)	(58.9)	3,172.1	NA
AAMAL HOLDING	1.0	(0.0)	(2.2)	(4.0)	(7.6)	3.6	18.5

Source: Refinitiv Eikon; Note: Prices are in local currency.

MARKET COMMENTARY

Wall Street's main indexes ended lower on Wednesday as a grim outlook from Target spurred fresh concerns about retailers heading into the crucial holiday season, while semiconductor shares slid after Micron's supply cut. The DJIA fell 0.1%, the S&P 500 lost 0.8% and the Nasdaq 100 dropped 1.5%.

Europe's STOXX 600 Index snapped a four-day winning streak, led by losses in shares of Mercedes Benz Group, while a dour forecast from US big box retailer Target Corp pressured regional retailers on concerns about consumer spending. The pan-European stock index closed 1% down.

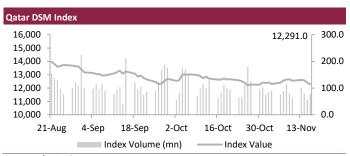
Japan's Nikkei share index inched up 0.1%, after fears of an escalation in the Ukraine crisis faded as US President Joe Biden said a blast in NATO member Poland may not have been caused by a missile fired from Russia. Chinese and Hong Kong shares fell, as concerns grew about rising COVID-19 cases in China.

GCC

Most stock markets in the Gulf ended lower on Wednesday as investors were on the edge after a blast in Poland raised fears that the Russian-Ukraine conflict could spill over. Saudi Arabia's benchmark index reversed early losses to close 0.5% higher, with Saudi Aramco gaining 1.7%. Dubai's main share index fell 0.9%, weighed down by a 1.6% drop each in Dubai Electricity and Water Authority and a 1% decline in Emaar Properties. In Abu Dhabi, the index lost 0.4%, with the First Abu Dhabi Bank retreating 0.9%.

Qatar

Qatar's benchmark index finished 0.9% lower, hit by Mannai Corporation down (-3.9%) and the Medicare Group (-3.7%) were the top gainers of the day. Out of the 42 traded stocks, 9 advanced, 32 declined and 1 remained unchanged. Total traded volume in the market was higher than the previous trading session. The Telecoms index down 1.5% and the Banks and Financial Services index declined by 1.2%.



Source: Refinitiv Eikon		
QE Sector Indices	Closing Level	1D Change (%)
Banks & Financial Services	5,126.6	(1.2)
Consumer Goods & Services	8,698.7	(0.5)
Industrials	4,292.5	(0.3)
Insurance	2,340.8	(1.0)
Real Estate	1,792.2	(0.1)
Telecoms	1,417.2	(1.5)
Transportation	4,626.9	(0.8)
Source: Refinitiv Eikon		

Qatar Trading Summary	Buy (%)	Sell (%)
Qatari Individuals	27.6	24.7
Qatari Institutions	29.6	28.0
Qatari – Total	57.2	52.6
Foreign Individuals	13.6	13.2
Foreign Institutions	29.2	34.2
Foreign – Total	42.8	47.4

Source: Qatar Exchange

Tel: +974 4449 5522 Fax: +974 444 19578 **البنك التجاري للخدمات المالية (ذ.م.م.)** ص.ب ٢٣٣٣، الدوحة، قطر هاتف: ٩٧٢٢ ع٩٧٤ + فاكس: ٩٧٧٨ ع٩٤٤ ع٩٧٨+



November 17, 2022

GLOBAL NEWS

- Retail sales in the US increased more than expected in October, as households increased purchases of automobiles and a variety of other goods, indicating that consumer spending increased early in the Q4, which could help to support the economy. (Source: Reuters)
- Shares in US retailers fell in premarket trade after Target Corp warned of a bleak outlook for critical holiday quarter sales and announced plans to cut up to USD 3bn in costs to shore up profits. (Source: Reuters)
- Household energy bills and food prices have pushed British inflation to a 41-year high, according to data released a day before finance minister Jeremy Hunt announces tough but necessary tax increases and spending cuts to rein in inflation. (Source: Reuters)
- The Office for National Statistics reported that house prices in the UK increased by 9.5% YoY in September. The increase was lower than the 13.1% increase in August, when house prices rose sharply in September due to changes in the stamp duty land tax. (Source: Reuters)
- As JIP works to consolidate its proposal, Japanese chipmaker Rohm Co Ltd said that it was considering joining a consortium led by private equity fund Japan Industrial Partners to buy out Toshiba Corp. (Source: Reuters)
- The industry ministry announced that Japan will resume public auctions for offshore wind power projects in December under revised rules aimed at encouraging a broader range of operators and accelerating infrastructure development. (Source: Japan Times)
- According to economists and analysts, China's economy is expected to pick up steam in the Q4 as the government's effective measures to coordinate COVID control and economic development, as well as stimulus policy measures, take effect gradually. (Source: China Daily)
- Despite the international complex and severe market situation, China's natural gas supply will be sufficient to meet the country's peak demand during the winter heating season, according to the country's top economic planner. (Source: China Daily)
- ▶ The daily gas production in Turkey is expected to increase tenfold over last year, with the first phase of production from Sakarya Gas reaching 10mn cubic meters, and the second phase increasing production fortyfold to 40 mcm. (Source: Daily Sabah)

GCC NEWS

- According to Abdulaziz Al Ghurair, chairman of the UAE Banks Federation, the revenue of UAE banks is expected to rise by 52% to around USD 25bn by 2030, with digital transformation playing a key role in boosting operations and customer services. (Source: Zawya)
- Baraka, a UAE-based fintech company, is looking to expand its presence in the GCC and Egypt after raising USD 20mn in a recent funding round. The Series A round was led by venture capital firm Valar Ventures and backed by global investment firm Knollwood and entrepreneur Peter Thiel. (Source: Zawya)
- The GCC retail industry will exceed pre-pandemic levels in 2022 as it returns to steady growth following a period of disruption, with 36% YoY growth expected for FIFA World Cup 2022 host Qatar. (Source: Zawya)
- According to Abdulaziz Al-Ghurair, Chairman of the UAE Banks Federation, the UAE's banking sector assets have grown 12-fold from USD 75bn in 2000 to over USD 900bn in 2022, representing a jump from 70% of nominal GDP in 2000 to over 250% in 2022. (Source: Trade Arabia)
- Emirates Global Aluminium, the UAE's largest industrial company outside of oil and gas, has signed an agreement with PT Indonesia Asahan Aluminium to license UAE-developed technology to Inalum for the expansion of its brownfield aluminum smelter. (Source: Trade Arabia)

- ▶ AD Ports Group, a global trade, logistics, and industry facilitator, has signed a 30-year land lease agreement with Audex Pte Ltd, a wholly owned subsidiary of PEC, a leading integrated project and maintenance solutions provider to the energy, petrochemical, terminal, and pharmaceutical industries with fabrication facilities throughout Asia and the Middle East. (Source: Trade Arabia)
- According to a press release, Al Seer Marine, a subsidiary of the International Holding Company, has placed an order for four IMO II/III product tankers worth AED 643mn. The four new medium-range IMO II/III product tankers will be built at Jinhae Shipyard by K Shipbuilding, a leading South Korean shipyard. (Source: Mubasher)
- According to the National Debt Management Center, Saudi Arabia's sukuk issuance in November received SAR 9.9bn (USD 2.6bn) in bids, an increase of SAR 6.2bn from the previous month. (Source: Arab News)
- According to a bourse filing, Elm Company signed a SAR 206.73mn agreement with the Saudi Ministry of Interior. For a period of 12 months, the contract covers the provision of vehicle security equipment and field monitoring gates. (Source: Mubasher)
- The Saudi Arabian Mining Company, the Middle East's largest multicommodity mining and metals company, has renewed its phosphate fertilizer supply agreement with the Bangladesh Agricultural Development Corporation. (Source: Trade Arabia)
- The board of directors of HSBC Bank Oman has approved the signing of a binding merger agreement with Sohar International Bank, as the two Muscat-based lenders move closer to a merger. (Source: Zawya)
- Overall GDP growth in Oman has recovered from -3.2% in 2020 to 3% in 2021 and is expected to reach 4.3% in 2022, fueled by increased hydrocarbon production and continued non-hydrocarbon economic recovery. (Source: Trade Arabia)
- Dr Mohammed bin Mubarak bin Daina, Minister of Oil and Environment and Special Envoy for Climate Affairs, explained that Bahrain has set several short-term goals to meet its climate commitments by 2035 by launching several national initiatives and plans. (Source: Trade Arabia)
- Spare, a Central Bank of Bahrain-licensed open banking platform, has announced a partnership with Eazy Financial Services EazyPay, a leading Bahraini Payment Services Provider specializing in POS and online payment gateway acquiring solutions, to capitalize on Open Banking opportunities. (Source: Zawya)

QATAR NEWS

- LLC announced a co-investment with CVC Capital Partners in which a company established by the Bank invested EUR 75mn to acquire a non-controlling stake (less than 5%) in the equity share capital of the new holding company of the world-renowned global tea business, Ekaterra. (Source: The Peninsula)
- Qatar is expecting a surge in foreign investors and business projects in the coming years, as the country prepares to host one of the world's major sporting events in a few days. With millions of tourists expected to visit the Gulf State, the region anticipates a boost in the tourism, hospitality, trade, and economic sectors. (Source: The Peninsula)
- ESG standards are increasingly important to real estate investors because they shape and influence real estate evaluation and investment. According to a recent report by IPA Qatar and EY, Qatar has made significant progress in ESG, with the real estate industry on track to reduce its carbon footprint. (Source: The Peninsula)
- The Ministry of Commerce and Industry recently announced the launch of the Industrial Services Platform on its website. This platform is an electronic interface that assists industrial investors by providing e-services at various stages of the industrial project. (Source: The Peninsula)

Commercial Bank Financial Services (L.L.C.)
PO Box 3232, Doha, State of Qatar
Tel: +974 4449 5522
Fax: +974 444 19578

البنك التجاري للخدمات المالية (ذ.م.م.) ص.ب ٢٣٢٣، الدوحة، قطر هاتف: ٩٥٥٢ ع٩٧٠+ فاكس: ٩٧٧٨ ع٤٤٤ ع٩٧٨+



November 17, 2022

FX RATES

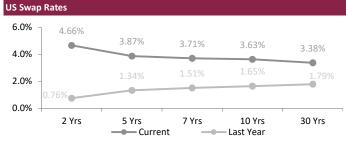
Currencies	Value	Currencies	Value
EUR/USD	1.0422	USD/QAR	3.6573
USD/JPY	139.5500	EUR/QAR	3.8116
GBP/USD	1.1938	JPY/QAR	0.0262
USD/CHF	0.9443	GBP/QAR	4.3661
USD/CAD	1.3327	CHF/QAR	3.8730
AUD/USD	0.6740	CAD/QAR	2.7443
NZD/USD	0.6147	AUD/QAR	2.4650
USD/INR	80.9800	INR/QAR	0.0452
USD/TRY	18.5920	TRY/QAR	0.1967
USD/ZAR	17.2609	ZAR/QAR	0.2119
USD/BRL	5.3998	BRL/QAR	0.6773

Source: Refinitiv Eikon

INTERBANK OFFERING & US SWAP RATES

Duration	Overnight	1 Week	1 Month	3 Month	1 Year
LIBOR	3.81	0.08	3.90	4.65	5.46
EURIBOR	(0.65)	1.39	1.41	1.80	2.85
QAIBOR	4.55	4.58	4.70	4.87	5.15
SAIBOR	4.42	4.53	4.78	5.69	6.33
EIBOR	3.89	3.95	4.01	4.31	5.02
BMIBOR	4.62	4.85	5.55	5.83	6.33
KIBOR	2.38	3.38	3.56	4.00	4.44

Source: Refinitiv Eikon



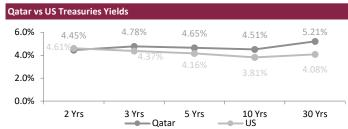
Source: Refinitiv Eikon

FX Commentary

The USD was red but supported by stronger-than-expected US retail sales data on Wednesday as investors also looked for clues from Federal Reserve speakers on the path for interest rates. The US Dollar index was down 0.1% at 106.28.

The EUR/USD traded up 0.4% at 1.0392. The GBP/USD went up 0.4% at 1.1908 after Hunt signaled that the government wouldn't try to stand in the way of further interest rate hikes from the BoE. The USD/JPY traded up 0.2% at 139.55. The USD/CNY traded up 0.6% at 7.0849 with the CNY hit by data showing Chinese house prices sank to a seven-year low in October. The USD/CAD went up 0.4% at 1.3327. The risk-sensitive AUD/USD traded down 0.2% at 0.6740 and the NZD/USD traded down 0.2% at 0.6147.

SOVEREIGN YIELD CURVES & CDS SPREAD



Source: Refinitiv Eikon, Investing.com

5 Years CDS	Spread	6M Change
US	30.2	13.4
UK	26.7	15.8
Germany	22.5	9.5
France	30.0	6.5
Italy	131.9	7.2
Greece	147.5	(6.1)
Russia	12,840.2	3,254.4
Japan	30.3	10.3

5 Years CDS	Spread 6N	∕I Change
Turkey	551.5	(149.4)
Brazil	248.4	11.7
Egypt	837.9	(14.6)
Abu Dhabi	46.3	(18.7)
Bahrain	231.3	(97.0)
Dubai	95.1	(29.8)
Qatar	46.3	(20.2)
Saudi Arabia	56.3	(9.8)

Source: Refinitiv Eikon, worldgovernmentbonds.com

ECONOMIC CALENDAR

Time	Country	Event	Period	Survey	Prior
13:00	Euro Zone	HICP Final MoM	Oct	1.5%	1.2%
13:00	Euro Zone	HICP Final YoY	Oct	10.7%	10.7%
16:30	US	Housing Starts Number	Oct	1.410mn	1.439mn
16:30	US	Initial Jobless Clm	12 Nov, w/e	222k	225k
16:30	US	Philly Fed Business Indx	Nov	-8.0	-8.7
02:30	Japan	CPI, Core Nationwide YoY	Oct	3.5%	3.0%
02:30	Japan	CPI, Overall Nationwide	Oct	NA	3.0%
10:00	UK	Retail Sales MoM	Oct	0.0%	-1.4%
10:00	UK	Retail Sales Ex-Fuel MoM	Oct	0.6%	-1.5%
10:00	UK	Retail Sales YoY	Oct	-6.5%	-6.9%
13:00	Euro Zone	HICP-X F, E, A, T Final MoM	Oct	0.6%	0.6%
13:00	Euro Zone	HICP-X F, E, A&T Final YoY	Oct	5.0%	5.0%
16:30	US	Building Permits: Number	Oct	1.515mn	1.564mn
16:30	US	Cont Jobless Clm	5 Nov, w/e	1.500mn	1.493mn
19:30	US	4W Bill Auc - TA	17 Nov	NA	67,19,22,60,300.00
10:00	UK	Retail Sales Ex-Fuel YoY	Oct	-6.7%	-6.2%

Source: Refinitiv Eikon

البنك التجاري للخدمات المالية (ذ.م.م.) ص.ب ٢٣٣٣، الدوحة، قطر هاتف: ٩٧٤ ع٩٧٤ + فاكس: ٩٧٧٨ ع٩٧٤ +



November 17, 2022

QSE MAIN FINANCIAL INDICATORS (as on 16th November 2022)

Company (s) (s) (s) (s) (db) (db) (db) (db) (company Company	QSE WAIN THANCIAE	Dividend Yield	P/B Ratio	P/E Ratio	EPS	BV/Share	Stock Price	
ONB 2.44 1.71 1390 1.32 1.071 19.40 ONB Local Colaris Islamic Bank 2.25 2.20 15.73 1.42 10.47 2.45 Local Coloris Islamic 2.64 1.00 1.00 1.00 5.95 6.05 5.95 6.00 1.00 1.00 1.00 5.95 6.05 5.95 6.00 1.00 1.00 1.00 5.95 6.00 6.00 1.00	Company							Company
التعديد التع	ONB							ONB
Comm. Bank of Oatar 2,64 1,00 12,07 5,95 5,95 6,05 15,00 15	•							·
المرابق العالم								
Ahi Bank								
البراي العراق ا								
Rayan (4.55 1.44 (25.48 0.22 3.20 3.74 (29.47) Application (Arrivers Sank (Arri								
المجادية العامل (GFC) (Rayan			25.48				
المهاد العلم العل	-	0.00	1.23	7.07	0.20	0.72	1.23	
العادة ا	National Leasing	0.00	0.65	43.76	-0.04	1.35	0.88	الاجارة
Imma	Dlala	0.00	1.17	35.70	0.10	2.59	1.38	
البولا العالمة المالية العالمة العالمة المالية العالمة العالمة المالية العالمة العالم	Qatar Oman	1.62	0.71	115.51	0.02	0.93	0.62	قطروعمان
كَ	Inma	0.96	1.94	26.39	0.11	2.57	5.20	إنماء
Datar German Co. Med 0.00 4.60 126.60 0.01 0.28 1.37 السلام 1.4 Medicare 3.70 1.85 23.31 0.28 3.66 6.75 0.71 Medicare 3.70 1.85 23.31 0.28 3.66 6.75 0.75	Banks & Financial Services	2.91	1.62	15.11	0.69	4.73		البنوك والخدمات المالية
السلام المعادلة المع	Zad Holding Company	3.77	3.24	24.06	0.69	5.60	16.40	زاد
Medicare 3.70 1.85 23.31 0.28 3.66 6.75 ألوانية البياما Catronam 1.74 1.75 84.18 0.03 2.24 3.45 3.45 Description 1.74 3.75 0.00 0.37 1.54 2.48 3.45 0.00 0.37 1.54 2.48 2.48 0.03 2.21 2.82 0.98 9.09 1.94 3.45 0.00 0.37 1.54 2.48 8.18 0.98 7.75 1.72 2.78 1.818 0.98 7.75 1.72 1.72 1.818 0.98 7.75 1.72 1.72 1.818 0.98 7.75 1.72 1.72 1.72 1.72 1.72 1.72 1.72 1.72 1.72 1.72 1.72 1.73 1.74	Qatar German Co. Med	0.00	4.60	126.60	0.01	0.28	1.37	الطبية
السيدا (السيدا العلم المهاد المهاد (السيدا العلم المهاد (المهاد العلم ا	Salam International	0.00	0.51	17.30	0.05	1.36	0.71	
المراكب العالم	Medicare	3.70	1.85	23.31	0.28	3.66	6.75	الرعاية
ودام المعادل	Cinema	1.74	1.57	84.18	0.03	2.24	3.45	ا السينما
Mannai Corp. 3.29 3.20 148.11 0.61 4.81 9.13 حمي المناوة All Meera 5.21 2.27 18.18 0.98 7.75 17.29 18.18 lup 17.29 18.18 18.19 1.68 18.18 0.98 7.75 17.29 18.18 18.18 0.98 7.75 17.29 18.18 18.18 0.98 7.75 1.19 1.68 18.18 0.98 7.75 1.19 1.68 1.08 1.08 3.50 1.19 1.06 1.06 1.06 0.07 3.50 3.50 1.06 1.08 0.03 0.92 3.57 3.50 1.06 1.01 1.06 1.04 4.67 4.64 4.67 4.64 4.67 4.64 4.67 4.64 4.67 4.64 4.67 4.64 4.67 4.64 4.67 4.64 4.67 4.64 4.67 4.64 4.67 4.62 4.61 4.67 4.62 4.62 4.62 4.61 4.62	Qatar Fuel	3.90	2.12	18.52	0.98	9.09	19.49	قطر للوقود
Mannal Corp. 3.29 3.20 148.11 0.61 4.81 9.13 9.13 العراق 1.52 1.27 18.18 0.98 7.75 17.29 العراق 1.68 العراق 1.49 1.68 1.49 1.49 1.68 1.49 1.49 1.68 1.49 1.49 1.68 1.49 1.49 1.68 1.49 1.49 1.68 1.49 1.49 1.68 1.49 1.49 1.49 1.68 1.49 1.49 1.49 1.49 1.49 1.49 1.49 1.49	Widam	0.00	1.70	0.00	-0.37	1.54	2.48	ودام
البلديا التعادل التعا	Mannai Corp.	3.29	3.20	148.11	0.61	4.81	9.13	مجمع المناعي
Consumer Goods & Services 3.79 1.96 19.68 0.34 3.50 الخدولية Ind. Manf. Co. 3.43 0.94 9.32 0.29 3.57 3.50 1.52 Industrics (Acter 6.67 0.99 13.30 0.34 4.67 4.64 Industries (Acter 6.66 2.31 9.87 1.34 6.53 15.49 Industries (Acter 4.85 1.88 13.11 1.33 10.74 18.38 1.31 Electricity & Water 4.85 1.88 13.11 1.33 10.74 18.38 1.31 1.36 2.62 1.44 1.65 1.44 1.65 1.44 1.65 1.44 1.65 1.44 1.65 1.44	Al Meera	5.21	2.27	18.18	0.98	7.75	17.29	الميرة "
المل Maff. Co. 3.43 0.94 9.32 0.29 3.57 3.50 التحولية: National Cement Co. 6.47 0.99 13.30 0.34 4.67 4.64 4.64 السكت الملكة الم	Baladna	3.16	1.43	36.45	0.07	1.19	1.68	بلدنا
National Cement Co. 6.47 0.99 13.30 0.34 4.67 4.64 الأستنت 16dustries Qatar 6.46 2.31 9.87 1.34 6.53 15.49 صناعات قطر 15dustries Qatar 6.46 2.31 9.87 1.34 6.53 15.49 1.36 15.49 المستثمرين 15dustries Qatar 6.46 2.31 9.87 1.34 6.53 15.49 1.36 15.49 1.36 15.39 1.38 13.11 1.33 10.74 18.38 18.38 19.41 13.3 10.74 18.38 19.41 18.38 19.41 19.39 19.41 1	Consumer Goods & Services	3.79	1.96	19.68	0.34	3.50		الخدمات والسلع الاستهلاكية
Industries Qatar 6.46 2.31 9.87 1.34 6.53 15.49 The Investors 0.00 1.35 21.39 0.03 0.92 1.76 1.76 Electricity & Water 4.35 1.38 13.11 1.33 10.74 18.38 2.76 1.04 1.05 1.04 1.04 1.04 1.05 1.04 </td <td>Ind. Manf. Co.</td> <td>3.43</td> <td>0.94</td> <td>9.32</td> <td>0.29</td> <td>3.57</td> <td>3.50</td> <td>التحويلية</td>	Ind. Manf. Co.	3.43	0.94	9.32	0.29	3.57	3.50	التحويلية
The Investors 0.00 1.35 21.39 0.03 0.92 1.76 السنثمرين Electricity & Water 4.35 1.38 13.11 1.33 10.74 18.38 13.11 1.33 10.74 18.38 13.11 1.33 10.74 18.38 13.11 1.33 10.74 18.38 13.11 1.33 10.74 18.38 13.11 1.33 10.74 18.38 13.11 1.33 10.74 18.38 13.11 1.33 10.75 1.14 13.10 13.	National Cement Co.	6.47	0.99	13.30	0.34	4.67	4.64	الاسمنت
Electricity & Water 4.35 1.38 13.11 1.33 10.74 18.38 20.14 Degral of the property of the prope	Industries Qatar		2.31	9.87	1.34	6.53	15.49	صناعات قطر
Aamal 4,80 0.84 18,53 0.05 1.25 1.04 Idusty States 0.00 0.92 11.55 0.03 1.75 1.74 Mesaieed 4.87 1.65 14.99 0.15 1.36 2.26 Investment Holding 0.00 1.35 21.39 0.03 0.92 1.76 OAMCO 4.84 1.37 8.26 0.15 1.14 1.65 Industrials 5.52 1.81 10.94 0.37 2.63 Gatar Insurance 4.72 0.76 11.81 0.16 3.40 2.12 Doha Insurance 5.85 0.86 9.62 0.15 2.38 2.05 General Insurance 0.00 0.34 27.93 0.11 5.86 2.00 Alkhaleej Takaful 3.05 1.14 14.61 0.16 2.07 2.46 2.01 Islamic Insurance 4.59 2.97 12.06 0.57 2.83 8.71 4.72 Insurance 4.66 0.80 0.00 0.22 2.47 4.72 4.72 United Dev. Company 3.74 0.47 14.66 0.09 3.11 1.47 4.72 4.72 4.72	The Investors	0.00	1.35	21.39	0.03	0.92	1.76	
Gulf International 0.00 0.92 11.55 0.03 1.75 1.74 Mesaieed Mesaieed 4.87 1.65 14.99 0.15 1.36 2.26 2.26 Investment Holding 0.00 1.35 21.39 0.03 0.92 1.76 QAMCO 4.84 1.37 8.26 0.15 1.14 1.65 1.65 Industrials 5.52 1.81 10.94 0.37 2.63 1.76 1.74 1.76 1.74 1.76 1.74 1.75 1.74 1.76 1.74 1.75 1.74 1.75 2.73 2.63 1.75 1.74 1.75 1.74 1.75 1.74 1.75 1.74 1.75 1.74 1.75 1.74 1.75 1.74 1.75 2.73 0.11 5.86 2.00 2.02 2.74 2.75 2.74 2.75 2.74 2.75 2.74 2.75 2.74 2.75 2.75 2.83 2.77 2.74 2.75 </td <td>Electricity & Water</td> <td>4.35</td> <td>1.38</td> <td>13.11</td> <td></td> <td>10.74</td> <td>18.38</td> <td>كهرباء وماء</td>	Electricity & Water	4.35	1.38	13.11		10.74	18.38	كهرباء وماء
Mesaieed 4.87 1.65 14.99 0.15 1.36 2.26 سيعيد Investment Holding 0.00 1.35 21.39 0.03 0.92 1.76 1.76 استادار القابضة 1.76 1.76 استادار القابضة 1.76 1.76 استادار القابضة 1.76 1.78 1.76 2.63 2.00 1.72 2.72 1.76 1.78 1.76 2.72 2.63 2.00 2.12 2.72 2.63 2.00 2.12 2.72 2.60 2.01 3.74 2.00 2.01 3.72 2.01 3.72 2.01 3.72 2.01 3.72 2.01 3.72 2.01 3.72 2.01 3.72 2.01 3.72 2.01	Aamal	4.80	0.84	18.53	0.05	1.25	1.04	أعمال
استامار الفايضية المعافلة الم	Gulf International	0.00	0.92	11.55	0.03	1.75	1.74	الخليج الدولية
QAMCO 4.84 1.37 8.26 0.15 1.14 1.65 صادر المناتات Industrials 5.52 1.81 10.94 0.37 2.63 1.65 1.65 1.65 1.65 1.65 1.65 1.65 1.65 1.65 2.63 2.63 2.63 2.62 2.61 3.40 2.12 2.83 2.05 3.40 2.12 3.40 2.12 3.40 2.12 3.40 2.12 3.40 2.12 3.40 2.12 3.40 2.12 3.40 2.12 3.40 2.12 3.40 2.12 3.40 3.40 2.12 3.40 3.40 2.12 3.40 3.40 2.12 3.40 3.40 3.41 3.40 3.40 3.41 3.41 3.41 3.41 3.41 3.41 3.41 3.42 3.42 3.42 3.42 3.42 3.42 3.42 3.42 3.42 3.42 3.42 3.42 3.42 3.42 3.42 3.42 3.42 3.42<	Mesaieed			14.99			2.26	
Industrials 5.52 1.81 10.94 0.37 2.63 Industrial Qatar Insurance 4.72 0.76 11.81 0.16 3.40 2.12 add Bad 5.85 0.86 9.62 0.15 2.38 2.05 add Interest Insurance 0.00 0.34 27.93 0.11 5.86 2.00 2.46 Alkhaleej Takaful 3.05 1.14 14.61 0.16 2.07 2.46 2.07 2.46 2.07 2.46 2.07 2.46 2.07 2.46 2.07 2.46 2.07 2.46 2.07 2.47 2.00 2.01 2.01 2.01 3.03 3.71 4.72 2.01 2.01 3.03 3.71 4.72 2.01 3.02 2.01 3.03 3.77 4.72 2.02 2.07 2.02 2.07 2.02 2.07 2.02 2.02 2.02 2.02 2.02 2.02 2.02 2.02 3.02 3.02 3.	Investment Holding	0.00	1.35	21.39	0.03	0.92	1.76	استثمار القابضة
Qatar Insurance 4.72 0.76 11.81 0.16 3.40 2.12 فالموحة Doha Insurance 5.85 0.86 9.62 0.15 2.38 2.05 blad Ilvalidadio 0.00 0.34 27.93 0.11 5.86 2.00 2.04 Alkhaleej Takaful 3.05 1.14 14.61 0.16 2.07 2.46 2.07 Islamic Insurance 4.59 2.97 12.06 0.57 2.83 8.71 blad UM 4.66 3.20 20.41 0.30 1.77 4.72 4.72 blad Insurance 4.66 3.20 20.41 0.30 1.77 4.72 4.72 blad Insurance 4.66 0.80 0.00 0.22 2.47 4.72 blad United Dev. Company 3.74 0.47 14.66 0.09 3.11 1.47 1.47 Barwa 5.24 0.62 11.60 0.29 5.36 3.34 blad Ezdan Holding 0.00 0.89 202.50 0.00 1.22 1.13 blad Mazaya 0.00 0.94 0.00 -0.21 0.85 0.83 0.83 </td <td>QAMCO</td> <td>4.84</td> <td>1.37</td> <td>8.26</td> <td>0.15</td> <td>1.14</td> <td>1.65</td> <td>قامكو</td>	QAMCO	4.84	1.37	8.26	0.15	1.14	1.65	قامكو
Doha Insurance 5.85 0.86 9.62 0.15 2.38 2.05 1.0	Industrials	5.52	1.81	10.94	0.37	2.63		الصناعات
General Insurance 0.00 0.34 27.93 0.11 5.86 2.00 2.46 العامة Alkhaleej Takaful 3.05 1.14 14.61 0.16 2.07 2.46 bladen 2.46 bladen 2.46 bladen 2.46 bladen 2.46 bladen 2.46 bladen 8.71 2.46 bladen bladen 8.71 2.46 bladen 8.71 bladen 8.71 bladen bladen 8.72 bladen 8.72 bladen 8.72 bladen 8.72 bladen 8.72 bladen 9.82 bladen 9.82 bladen 9.82 bladen bladen 9.82 bladen bladen 9.82 bladen bladen bladen <td< td=""><td>Qatar Insurance</td><td>4.72</td><td>0.76</td><td>11.81</td><td>0.16</td><td>3.40</td><td>2.12</td><td></td></td<>	Qatar Insurance	4.72	0.76	11.81	0.16	3.40	2.12	
Alkhaleej Takaful 3.05 1.14 14.61 0.16 2.07 2.46 لخليج التكافلي Islamic Insurance 4.59 2.97 12.06 0.57 2.83 8.71 الاسلامية QLM 4.66 3.20 20.41 0.30 1.77 4.72 4.72 Insurance 4.66 0.80 0.00 0.22 2.47 4.72 4.72 United Dev. Company 3.74 0.47 14.66 0.09 3.11 1.47 4.72 Barwa 5.24 0.62 11.60 0.29 5.36 3.34 3.93 Ezdan Holding 0.00 0.89 202.50 0.00 1.22 1.13 3.43 Mazaya 0.00 0.94 0.00 -0.21 0.85 0.83 0.83 Real Estate 3.80 0.59 14.46 0.04 1.86 0.83 9.82 Ooredoo Vodafone Qatar 3.45 1.58 15.94 0.08 1.09 1.74 0.06	Doha Insurance	5.85	0.86	9.62	0.15	2.38	2.05	
الأسلامية العاملاء ا	General Insurance	0.00	0.34	27.93	0.11	5.86	2.00	
QLM 4.66 3.20 20.41 0.30 1.77 4.72 4.72 Insurance 4.66 0.80 0.00 0.22 2.47 1.47 1.47 United Dev. Company 3.74 0.47 14.66 0.09 3.11 1.47 1.47 Barwa 5.24 0.62 11.60 0.29 5.36 3.34 3.34 Igan Holding 0.00 0.89 202.50 0.00 1.22 1.13 3.41 Mazaya 0.00 0.94 0.00 -0.21 0.85 0.83 0.83 Image: Real Estate 3.80 0.59 14.46 0.04 1.86 0.03 0.00 Ooredoo 3.05 1.32 11.02 0.01 6.63 9.82 Ooredoo Vodafone Qatar 3.45 1.58 15.94 0.08 1.09 1.74 0.00 Telecoms 3.11 1.53 12.12 0.19 3.47 0.01 0.64 1.09 1.74 0.00 Gulf warehousing Co 2.94 0.72 12.58 0.64 12.96 10.19 1.00 0.00 0.00 0.00 0.00 0.00 0.00 0.00 0.00 0.00	Alkhaleej Takaful							
Insurance 4.66 0.80 0.00 0.22 2.47 United Dev. Company 3.74 0.47 14.66 0.09 3.11 1.47 1.47 Barwa 5.24 0.62 11.60 0.29 5.36 3.34 3.34 Jegon Holding 0.00 0.89 202.50 0.00 1.22 1.13 1.13 Mazaya 0.00 0.94 0.00 -0.21 0.85 0.83 0.83 Meal Estate 3.80 0.59 14.46 0.04 1.86 0.02 0.02 Ooredoo 3.05 1.32 11.02 0.01 6.63 9.82 Ooredoo Vodafone Qatar 3.45 1.58 15.94 0.08 1.09 1.74 0.04 Telecoms 3.11 1.53 12.12 0.19 3.47 0.04 1.00								-
المتحدة للتنمية 3.74 0.47 14.66 0.09 3.11 1.47 المتحدة للتنمية 5.24 0.62 11.60 0.29 5.36 3.34 ووق 5.24 المتحدة للتنمية 5.24 0.62 11.60 0.29 5.36 3.34 ووق 5.24 الإن القابضة 5.24 0.00 0.29 5.36 3.34 وإذان القابضة 5.24 0.00 0.89 202.50 0.00 1.22 1.13 المتعرب منزايا 5.24 0.00 0.00 0.94 0.00 0.21 0.85 0.83 0.30 المتعرب منزايا 5.24 0.00 0.04 1.86 0.04 1.86 0.04 1.86 0.04 0.00 0.00 0.000	QLM	4.66	3.20	20.41	0.30		4.72	
Barwa 5.24 0.62 11.60 0.29 5.36 3.34 3.34 Ezdan Holding 0.00 0.89 202.50 0.00 1.22 1.13 1.13 Mazaya 0.00 0.94 0.00 -0.21 0.85 0.83 0.83 Meal Estate 3.80 0.59 14.46 0.04 1.86 0.82 Ooredoo Vodafone Qatar 3.45 1.58 15.94 0.01 6.63 9.82 Ooredoo Vodafone Qatar 3.45 1.58 15.94 0.08 1.09 1.74 1.74 1.74 Wodafone Warehousing Co 3.11 1.53 12.12 0.19 3.47 1.01				0.00				
Ezdan Holding 0.00 0.89 202.50 0.00 1.22 1.13 آيزان القابضة Mazaya 0.00 0.94 0.00 -0.21 0.85 0.83 0.83 Real Estate 3.80 0.59 14.46 0.04 1.86 0.82 Ooredoo Vodafone Qatar 3.45 1.58 15.94 0.01 6.63 9.82 Ooredoo Vodafone Qatar 3.45 1.58 15.94 0.08 1.09 1.74 0.72 17.00 0.72	United Dev. Company			14.66				المتحدة للتنمية
Mazaya 0.00 0.94 0.00 -0.21 0.85 0.83 0.83 Real Estate 3.80 0.59 14.46 0.04 1.86 0.85 0.83 0.07 Ooredoo 3.05 1.32 11.02 0.01 6.63 9.82 Ooredoo Vodafone Qatar 3.45 1.58 15.94 0.08 1.09 1.74 1.74 Velecoms 3.11 1.53 12.12 0.19 3.47 10.19 10.19 Qatar Navigation 2.94 0.72 12.58 0.64 12.96 10.19 10.19 Gulf warehousing Co 2.36 1.14 10.59 0.38 3.53 4.24 4.10 Nakilat 2.93 2.07 15.29 0.24 1.58 4.10 4.10 Transportation 2.88 1.33 13.93 0.32 3.52	Barwa							
Real Estate 3.80 0.59 14.46 0.04 1.86 الققارات Ooredoo 3.05 1.32 11.02 0.01 6.63 9.82 Ooredoo Vodafone Qatar 3.45 1.58 15.94 0.08 1.09 1.74 1.74 Vodafone Qatar 3.11 1.53 12.12 0.19 3.47 10.19 10.19 Vodafore Navigation 2.94 0.72 12.58 0.64 12.96 10.19 10.19 Gulf warehousing Co 2.36 1.14 10.59 0.38 3.53 4.24 4.10 Nakilat 2.93 2.07 15.29 0.24 1.58 4.10 4.10 Transportation 2.88 1.33 13.93 0.32 3.52 3.52	Ezdan Holding							
Ooredoo 3.05 1.32 11.02 0.01 6.63 9.82 Ooredoo Vodafone Qatar 3.45 1.58 15.94 0.08 1.09 1.74 1.74 Vodafone Qatar 3.11 1.53 12.12 0.19 3.47 10.19 10.19 Vodafone Qatar Navigation 2.94 0.72 12.58 0.64 12.96 10.19 10.19 Sulf warehousing Co 2.36 1.14 10.59 0.38 3.53 4.24 4.10 Nakilat 2.93 2.07 15.29 0.24 1.58 4.10 4.10 Transportation 2.88 1.33 13.93 0.32 3.52 3.52	Mazaya	0.00	0.94	0.00	-0.21	0.85	0.83	مزايا
Vodafone Qatar 3.45 1.58 15.94 0.08 1.09 1.74 1.74 Telecoms 3.11 1.53 12.12 0.19 3.47 3.47 1.47 1.47 1.47 1.47 1.47 1.48 1.58 1.58 1.69 1.29 10.19 1.29 10.19 1.29 <	Real Estate		0.59	14.46				العقارات
Telecoms 3.11 1.53 12.12 0.19 3.47 10.19 10.19 Qatar Navigation 2.94 0.72 12.58 0.64 12.96 10.19 10.19 Gulf warehousing Co 2.36 1.14 10.59 0.38 3.53 4.24 4.24 Nakilat 2.93 2.07 15.29 0.24 1.58 4.10 4.10 Transportation 2.88 1.33 13.93 0.32 3.52 3.52								
Qatar Navigation 2.94 0.72 12.58 0.64 12.96 10.19 10.19 Gulf warehousing Co 2.36 1.14 10.59 0.38 3.53 4.24 4.24 Nakilat 2.93 2.07 15.29 0.24 1.58 4.10 4.10 Transportation 2.88 1.33 13.93 0.32 3.52 3.52	-						1.74	
Gulf warehousing Co 2.36 1.14 10.59 0.38 3.53 4.24 مخازن Nakilat 2.93 2.07 15.29 0.24 1.58 4.10 مخازن Transportation 2.88 1.33 13.93 0.32 3.52 3.52								
Nakilat 2.93 2.07 15.29 0.24 1.58 4.10 Transportation 2.88 1.33 13.93 0.32 3.52	<u> </u>							الملاحة
Transportation 2.88 1.33 13.93 0.32 3.52	ū							
				15.29			4.10	ناقلات
Market 2.73 2.17 18.77 0.31 2.71	Transportation							النقل
	Market	2.73	2.17	18.77	0.31	2.71		

Source: Refinitiv Eikon; Note: The above-mentioned indicators were calculated according to the latest reliable financial data.

DISCLAIMER

It is understood that any opinions expressed by Commercial Bank Financial Services or its affiliates as to the commentary, market information, and future direction of prices of specific securities reflects the views of the individual analyst who issued them, and not necessarily represent the views of Commercial Bank Financial Services or its affiliates in any way. In no event shall CBFS or its affiliates have any liability for any direct or indirect losses incurred in connection with any decision made, action or inaction taken by any party in reliance upon the information provided in this materials or for any delays, inaccuracies, errors in, or omissions of the said information.



Contact: Commercial Bank Financial Services Dealing Room +974 - 44495050 www.cbfin.ga